Training situational awareness to reduce surgical errors in the operating room

M. Graafland¹, J. M. C. Schraagen^{2,3}, M. A. Boermeester¹, W. A. Bemelman¹ and M. P. Schijven¹

Background: Surgical errors result from faulty decision-making, misperceptions and the application of suboptimal problem-solving strategies, just as often as they result from technical failure. To date, surgical training curricula have focused mainly on the acquisition of technical skills. The aim of this review was to assess the validity of methods for improving situational awareness in the surgical theatre.

Methods: A search was conducted in PubMed, Embase, the Cochrane Library and PsycINFO® using predefined inclusion criteria, up to June 2014. All study types were considered eligible. The primary endpoint was validity for improving situational awareness in the surgical theatre at individual or team level.

Results: Nine articles were considered eligible. These evaluated surgical team crisis training in simulated environments for minimally invasive surgery (4) and open surgery (3), and training courses focused at training non-technical skills (2). Two studies showed that simulation-based surgical team crisis training has construct validity for assessing situational awareness in surgical trainees in minimally invasive surgery. None of the studies showed effectiveness of surgical crisis training on situational awareness in open surgery, whereas one showed face validity of a 2-day non-technical skills training course.

Conclusion: To improve safety in the operating theatre, more attention to situational awareness is needed in surgical training. Few structured curricula have been developed and validation research remains limited. Strategies to improve situational awareness can be adopted from other industries.

Paper accepted 6 August 2014

Published online 9 October 2014 in Wiley Online Library (www.bjs.co.uk). DOI: 10.1002/bjs.9643

Introduction

Modern teaching curricula aim to produce competent professionals in educationally efficient and safe environments¹. It is commonly assumed that a high level of technical skill predicts the ability of surgeons to perform safe surgery. Training technical skills is therefore often seen as the most important strategy to reduce adverse events in surgery^{2,3}. Use of structured assessment scales has improved the objectivity of assessing technical skills^{4,5}. Furthermore, laparoscopic⁶ and endovascular⁷ virtual reality simulators have been shown to be effective tools for teaching technical surgical skills.

To date, teaching curricula do little to incorporate cognitive factors. Errors in the surgical theatre are in fact more likely to result from perceptual or judgemental errors, than from poor surgical technique⁸. Procedural outcome of supervised residents is not associated with more

complications than that of skilled surgeons^{9,10}. Surgical errors are often caused by errors of judgement, carelessness¹¹, incomplete understanding of the situation¹¹, failure of vigilance⁸ and misperceptions¹². Impaired recognition during surgery frequently results in errors, even though the surgeon's technical skills are of a high standard^{11,13,14}. From a psychological perspective, functioning in complex situations is related to an individual's perception of key elements in that situation¹⁵; failure of this situational awareness inevitably leads to inaccurate decisions.

Situational assessment results from a multitude of information sources in the modern surgical theatre. The perception of reality is not always accurate in such complex, continuously evolving situations. This is caused by cognitive, communication, teamwork and environmental factors (*Fig. 1*). The human mind has inherent information-processing limitations under specific circumstances, referred to as inattentional blindness and change

¹Department of Surgery, Academic Medical Centre, Amsterdam, ²Netherlands Organization for Applied Scientific Research (TNO), Soesterberg, and ³Faculty of Behavioural, Management and Social Sciences, University of Twente, Twente, The Netherlands

Correspondence to: Dr M. P. Schijven, Department of Surgery, Academic Medical Centre, PO Box 22660, 1100 DD Amsterdam, The Netherlands (e-mail: m.p.schijven@amc.uva.nl)

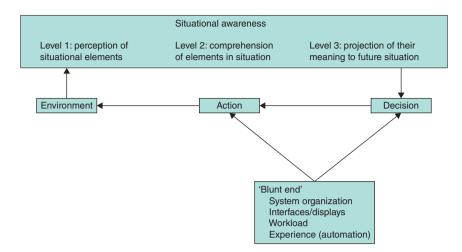


Fig. 1 Elements contributing to situational awareness in the operating room

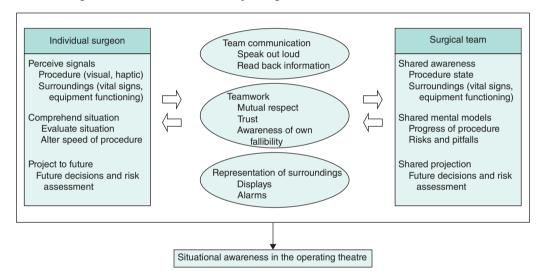


Fig. 2 Endsley's model of situational awareness in complex dynamic environments

blindness. Situational awareness can be viewed as the product of an individual's perception and comprehension of the available information, and expectations towards the future course of the procedure¹⁵ (*Fig. 2*). Situational awareness is thought to occur at both individual and team level, both relying heavily on teamwork and communication¹⁶.

Failure to maintain situational awareness inevitably leads to impaired judgement with potentially harmful outcome. Mishra and colleagues¹⁷ showed a strong and independent correlation between surgeons' situational awareness and their technical outcome in a series of 26 consecutive laparoscopic cholecystectomies. Way and co-workers¹² assessed 252 bile duct injuries after cholecystectomy and concluded that the majority of such injuries stem from incomplete recognition of abnormal situations.

Structured training and assessment of situational awareness is currently lacking in surgical residency training curricula^{13,18}. This systematic review explores the opportunities to improve situational awareness in the context of the surgical theatre. The aim was to assess the validity of the interventions described, according to the customary validation criteria¹⁹.

Methods

Search and study selection

A systematic search was performed of peer-reviewed studies on methods to improve or train situational awareness in the surgical theatre. The aim was to assess the effectiveness of the interventions in terms of validity criteria²⁰. Methods

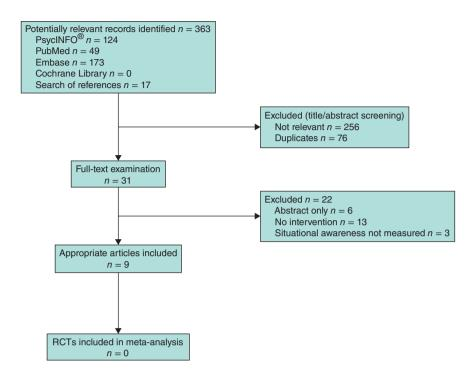


Fig. 3 Flow chart showing selection of articles for review. RCT, randomized controlled trial

should specifically include the surgical team and/or the primary surgeon. Studies that included settings other than the surgical theatre were excluded. All study types were considered eligible.

The search included PubMed, Embase, the Cochrane Library and PsycINFO® (American Psychological Association) using the terms 'situational awareness', combined with 'training', 'improvement', 'education', 'surgery' and 'operation' up to June 2014. A hand search of references for relevant articles was performed. No exclusion criteria were applied. All articles deemed relevant, dubious or unknown were examined in full text.

Review

From relevant studies, data on study setting, methods for improving situational awareness, study design, outcome assessment, results and conclusions were extracted into an electronic database. The predominant question in validity research is the extent to which the training method improves what it intends to improve. Validity was assessed using previously described criteria²¹. Five main types are described in a validity process (content, face, construct, concurrent and predictive validity).

The quality of relevant studies and risk of bias was assessed using the Methodological Index for Non-Randomized Studies (MINORS), a validated instrument assessing 12 items (8 for non-comparative studies)²².

Results

The search identified 287 potentially relevant articles; nine were suitable for inclusion (*Fig. 3, Table 1*)^{23–31}. Seven articles described crisis management training in simulated operating theatres, and two described a non-technical skills training course. None of the studies described interventions other than training methods. Eight articles^{23,25–31} reported prospective cohort studies and one²⁴ a cross-sectional survey. None of the studies was randomized. The studies were small (minimum 10, maximum 83 participants). Systematic assessment for risk of bias revealed one study with a low risk of bias, six with moderate and two with a high risk (*Table S1*, supporting information). Pooling of data was not performed owing to heterogeneity of the study designs, outcome measures and settings.

Training situational awareness in minimally invasive surgery

Four studies^{23,25,29,30} described crisis training for surgical teams in minimally invasive surgery (*Table 1*). In a simulated surgical environment using high-fidelity simulators and mannequins, critical events were simulated. Abdelshehid and colleagues²³ performed a prospective cohort study in which non-technical skills of nine urology residents were analysed and stratified according to their experience. The

Table 1 Summary of included studies

Reference	Participants	Intervention	Study design	Conclusions
Abdelshehid <i>et al.</i> ²³ (2013)	MIS teams (9 urology residents, 7 anaesthesia residents)	Surgical crisis training for MIS teams in HF simulator	Prospective cohort study. Non-technical skills of junior and senior urology residents compared during simulated laparoscopic partial nephrectomy (at individual level)	Construct validity for training SA at individual level
Flin et al. ²⁴ (2007)	Surgeons (21 licensed surgeons)	Non-technical skills course for surgeons (lectures, videos), including SA	Cross-sectional survey. Course evaluation on attitudes, relevance and usefulness	Face validity for improving non-technical skills (including SA) at individual level
Gettman et al. ²⁵ (2009)	19 urology residents	Surgical crisis training for MIS teams in HF simulator	Prospective cohort study. Before and after test. Non-technical skills assessment on custom scale (5-point Likert, at individual level)	Inadequate design for conclusions on validity for SA training at individual level
McCulloch <i>et al.</i> ²⁶ (2009)	Surgical teams (83 surgeons, anaesthetists, operating theatre nurses)	Non-technical skills course for surgical teams hospital-wide (lectures, videos), including SA	Historical prospective cohort study. Team performance compared before and after intervention. Outcome measured in operating theatre setting (non-technical skills and technical performance)	Construct validity for improving problem-solving and teamwork; not for SA
Moorthy et al. ²⁷ (2005)	27 surgical trainees	Surgical team crisis training in vascular surgery teams in HF simulator	Prospective cohort study. Performance compared at individual level between junior, intermediate and senior trainees on non-technical skills	Construct validity for leadership training; no construct validity for SA training at individual level
Moorthy et al. ²⁸ (2006)	20 surgical trainees	Surgical team crisis training in vascular surgery teams in HF simulator	Prospective cohort study. Performance compared at individual level between junior and senior trainees on non-technical skills	No construct validity for SA training at individual level
Powers et al. ²⁹ (2008)	10 surgeons and surgical trainees	Surgical crisis training for MIS residents in HF simulator	Prospective cohort study. Performance compared between experienced and inexperienced trainees on non-technical skills at individual level	Construct validity for SA training at individual level
Powers et al. ³⁰ (2009)	12 surgeons	Surgical crisis training for MIS surgeons in HF simulator	Prospective cohort study. Performance compared between experienced and 'seasoned' surgeons on non-technical skills at individual level	Inadequate design for conclusions on validity for SA training at individual level
Undre et al. 31 (2007)	17 surgeons, 17 anaesthetists, 13 ODPs, 18 nurses	Surgical team crisis training in vascular surgery teams in HF simulator	Prospective cohort study. Performance compared between experienced and inexperienced trainees on non-technical skills at individual level	Inadequate design for conclusions on validity for SA training at individual level

MIS, minimally invasive surgery; HF, high-fidelity; SA, situational awareness; ODP, operating department practitioner.

senior resident group showed significantly better situational awareness at individual level than the junior group, proving that the training environment has adequate construct validity for assessing situational awareness among

trainees. Powers *et al.*²⁹ carried out a prospective cohort study in which ten surgeons were assessed in a similar setting. Experienced surgeons performed significantly better than inexperienced trainees on situational awareness at

individual level, indicating the method's construct validity for assessing situational awareness in the surgical theatre. Studies by Gettman and co-workers²⁵ and Powers *et al.*³⁰ did not provide information on the validity of the training methods applied.

Training situational awareness in conventional surgery

Three studies^{27,28,31} described crisis training for surgical teams using a model for a saphenofemoral junction ligation. Moorthy and co-workers²⁷ compared non-technical performances of 27 junior, intermediate and senior surgical trainees during one scenario of surgical bleeding. They found significant differences at an individual level in leadership skills, but not in situational awareness. Moorthy *et al.*²⁸ performed a second study in which they used the same model to train and assess non-technical performances of 20 junior and senior trainees. Again, no differences in non-technical skills were found. The study by Undre *et al.*³¹, using the same training setting to teach surgical teams non-technical skills at individual level, did not provide information on the validity of the method applied.

Non-technical skills training courses

Two studies^{24,26} described training courses for nontechnical skills, using lectures, videos and discussions. McCulloch et al.²⁶ applied a hospital-wide non-technical skills programme, in which 83 members of surgical teams were enrolled (surgeons, anaesthetists, operating theatre nurses). They evaluated non-technical performances at team level, technical and procedural errors, and complications after laparoscopic cholecystectomy and carotid artery surgery before and after the 9-h training course. They found significantly fewer procedural and technical errors, predominantly in minimally invasive surgery. Although teams scored significantly better in problem-solving and teamwork skills afterwards, situational awareness did not change significantly. There was a high independent correlation between technical errors and surgical team situational awareness ratings²⁶. Flin et al.²⁴ enrolled 21 licensed surgeons in a 2-day non-technical skills training course that encompassed lectures on situational awareness. The majority of the surgeons rated the course as useful and relevant to their everyday work. However, there were no specific outcome measures.

Not all articles described training strategies. Two^{32,33} described an intervention aimed at improving information displays in the operating room to create improved shared awareness of the surgical team concerning the procedure.

One study¹⁶ described methods to improve distributed communication between cardiac surgeons and the operating theatre personnel. Because these articles did not describe a scientific evaluation study, they could not be included in the analysis.

Discussion

Surgeons are ultimately responsible for a patient's safety during the perioperative process, including possible technical errors as well as errors originating from the operating room environment. Whereas surgical residency programmes focus on teaching technical skills, a major part in the surgeon's experience is related to decisions and judgements³⁴. Surgical team crisis training is an acceptable and reliable method of assessing trainees' situational awareness in minimally invasive surgery. No validated training methods were found for training situational awareness in open surgical procedures. A possible explanation could be that the simulated single-scenario crisis training in the respective studies proved insufficient for adequate measurement or improvement of situational awareness^{27,28}.

Correct situational assessment and subsequent handling is a key component for the surgeon to manage a complex procedure successfully. The modern surgeon requires the ability to filter relevant information in order to perceive situational deviations correctly. This is especially relevant to laparoscopic and natural orifice transluminal endoscopic surgery^{35,36}, and it is therefore not surprising that most research has been piloted in these settings. Most misperceptions of anatomical landmarks, equipment failure and physiological state of the patient occur when the mental workload is high. The increase in electronic systems, displays and operating room technology has drastically enlarged the mental workload of the modern surgeon. It is difficult to filter out relevant signals from the data clutter while focusing on performing surgery. For surgical residents, gaining proficiency regarding situational awareness currently occurs by gaining clinical experience. This Halstedian approach should be a topic of debate to the same extent as it is in technical skills training³⁷.

Training for non-routine events (abnormal anatomy, surgical crises and instrumentation problems) could be more effective in improving residents' vigilance, task management and diagnostic reasoning^{18,38}. Dedy and colleagues³⁹ proposed a model for comprehensive simulation training for surgical residents that includes cognitive, technical and non-technical skills training, before commencing surgery in the operating theatre. Furthermore, serious games have also been suggested as promising methods for non-technical skills training. Serious games are video

game-based training environments that do not require an extensive simulated operating theatre²¹.

This study shows that no situational awareness-directed training methods have been validated fully or implemented in surgical curricula. Most of the studies emphasize situational awareness improvements at an individual level. To enhance surgical crisis management training, strategies from other industries could be of value^{40,41}. Training effective task management strategies⁴², dealing with non-routine events^{41,43}, planning and preparation strategies⁴⁴, and rechecking information on which a procedural strategy is based, are considered effective ways to prevent or deal with inappropriate perceptions in the airline industry⁴¹.

It has become clear that a surgical team's situational awareness emerges from coordination and communication of the surgical team^{16,45}. More emphasis on teamwork and communication styles should become part of situational awareness-directed training methods.

A different strategy to improve the surgical team's situational awareness could be to integrate information for all operating team members into one system with a single visual display. Parush and colleagues et al. 32 described the development of an augmentative display for the cardiac surgery theatre, integrating patient information, vital signs, procedure progress and main event taking place, all in one screen. This aims to improve team situational awareness and reduce communication breakdowns. Wearable technology using head-mounted displays (such as Google Glass™; Google, Mountain View, California, USA) could place this monitor directly in the surgeon's field of vision⁴⁶. Although evidence on display design in operating rooms remains scarce in terms of patient-related outcomes, shared displays of this sort significantly reduce decision-making time in aviation teams⁴⁷.

This study has several limitations. First, the studies identified were small, and the risk of bias was moderate or high in eight of nine studies. Therefore, the strength of conclusions concerning the validity of the training methods is limited. Practical concerns play a part in small participant numbers, whereas high-fidelity simulation operating theatres are costly. Additionally, situational awareness can be measured only by structured rating scales and by trained assessors.

Situational awareness in the surgical theatre depends on many individual and team-related factors and should not be confused with the ability of the surgeon. Such a viewpoint could potentially result in a renewed blame-and-shame culture similar to that in aviation, where individual pilots were increasingly being held responsible during calamities⁴⁸.

Given other advances in surgery, now is the time to set a stronger focus on improving situational awareness, in both training and surgical practice. Surgical team crisis management training using simulators and serious games should be integrated into surgical residency programmes. Technological innovations that integrate data from different sources could be used to declutter information and give timely warnings to surgeons. Evidence is mounting that improving situational awareness in surgical theatres leads to better surgical outcomes.

Acknowledgements

This study received funding from the 'Pieken in de Delta' programme of the Dutch Ministry of Economic Affairs, Agriculture and Innovation, the city and province of Utrecht (grant reference PID 101060). The funding agency had no role in design and conduct of the study; collection, management, analysis and interpretation; or preparation, review or approval of the manuscript.

Disclosure: The authors declare no conflict of interest.

References

- Schijven MP, Bemelman WA. Problems and pitfalls in modern competency-based laparoscopic training. *Surg Endosc* 2011; 25: 2159–2163.
- 2 Grantcharov TP, Reznick RK. Training tomorrow's surgeons: what are we looking for and how can we achieve it? ANZ J Surg 2009; 79: 104–107.
- 3 Bell RH Jr. Why Johnny cannot operate. *Surgery* 2009; **146**: 533–542.
- 4 Vassiliou MC, Feldman LS, Andrew CG, Bergman S, Leffondré K, Stanbridge D *et al.* A global assessment tool for evaluation of intraoperative laparoscopic skills. *Am J Surg* 2005; **190**: 107–113.
- 5 Reznick RK, MacRae H. Teaching surgical skills changes in the wind. N Engl 7 Med 2006; 355: 2664–2669.
- 6 Thijssen AS, Schijven MP. Contemporary virtual reality laparoscopy simulators: quicksand or solid grounds for assessing surgical trainees? Am J Surg 2010; 199: 529–541.
- 7 Willaert WIM, Aggarwal R, Daruwalla F, Van Herzeele I, Darzi AW, Vermassen FE et al.; European Virtual Reality Endovascular Research Team EVEResT. Simulated procedure rehearsal is more effective than a preoperative generic warm-up for endovascular procedures. Ann Surg 2012; 255: 1184–1189.
- 8 Rogers SO Jr, Gawande AA, Kwaan M, Puopolo AL, Yoon C, Brennan TA et al. Analysis of surgical errors in closed malpractice claims at 4 liability insurers. Surgery 2006; 140: 25–33.
- 9 Koulaxouzidis G, Momeni A, Simunovic F, Lampert F, Bannasch H, Stark GB. Aesthetic surgery performed by plastic surgery residents: an analysis of safety and patient satisfaction. *Ann Plast Surg* 2013; [Epub ahead of print].

- 10 Raval MV, Wang X, Cohen ME, Ingraham AM, Bentrem DJ, Dimick JB et al. The influence of resident involvement on surgical outcomes. J Am Coll Surg 2011; 212: 889–898.
- 11 Fabri PJ, Zayas-Castro JL. Human error, not communication and systems, underlies surgical complications. Surgery 2008; 144: 557–563.
- 12 Way LW, Stewart L, Gantert W, Liu K, Lee CM, Whang K *et al.* Causes and prevention of laparoscopic bile duct injuries: analysis of 252 cases from a human factors and cognitive psychology perspective. *Ann Surg* 2003; **237**: 460–469.
- 13 Cuschieri A. Reducing errors in the operating room: surgical proficiency and quality assurance of execution. Surg Endosc 2005; 19: 1022–1027.
- 14 Dankelman J, Grimbergen CA. Systems approach to reduce errors in surgery. *Surg Endosc* 2005; **19**: 1017–1021.
- 15 Endsley MR. Toward a theory of situation awareness in dynamic systems. *Hum Factors* 1995; **37**: 32–64.
- 16 Hazlehurst B, McMullen CK, Gorman PN. Distributed cognition in the heart room: how situational awareness arises from coordinated communications during cardiac surgery. 7 Biomed Inform 2007; 40: 539–551.
- 17 Mishra A, Catchpole K, Dale T, McCulloch P. The influence of non-technical performance on technical outcome in laparoscopic cholecystectomy. *Surg Endosc* 2008; **22**: 68–73.
- 18 Andersen DK. How can educators use simulation applications to teach and assess surgical judgment? *Acad Med* 2012; 87: 934–941.
- 19 Schijven MP, Jakimowicz JJ. Validation of virtual reality simulators: key to the successful integration of a novel teaching technology into minimal access surgery. *Minim Invasive Ther Allied Technol* 2005; 14: 244–246.
- 20 Carter FJ, Schijven MP, Aggarwal R, Grantcharov T, Francis NK, Hanna GB et al.; Work Group for Evaluation and Implementation of Simulators and Skills Training Programmes. Consensus guidelines for validation of virtual reality surgical simulators. Surg Endosc 2005; 19: 1523–1532.
- 21 Graafland M, Schraagen JM, Schijven MP. Systematic review of serious games for medical education and surgical skills training. Br J Surg 2012; 99: 1322–1330.
- 22 Slim K, Nini E, Forestier D, Kwiatkowski F, Panis Y, Chipponi J. Methodological index for non-randomized studies (MINORS): development and validation of a new instrument. ANZ 7 Surg 2003; 73: 712–716.
- 23 Abdelshehid CS, Quach S, Nelson C, Graversen J, Lusch A, Zarraga J et al. High-fidelity simulation-based team training in urology: evaluation of technical and nontechnical skills of urology residents during laparoscopic partial nephrectomy. 7 Surg Educ 2013; 70: 588–595.
- 24 Flin R, Yule S, Paterson-Brown S, Maran N, Rowley D, Youngson G. Teaching surgeons about non-technical skills. Surgeon 2007; 5: 86–89.
- 25 Gettman MT, Pereira CW, Lipsky K, Wilson T, Arnold JJ, Leibovich BC *et al.* Use of high fidelity operating room simulation to assess and teach communication, teamwork and laparoscopic skills: initial experience. *J Urol* 2009; **181**: 1289–1296.

- 26 McCulloch P, Mishra A, Handa A, Dale T, Hirst G, Catchpole K. The effects of aviation-style non-technical skills training on technical performance and outcome in the operating theatre. *Qual Saf Health Care* 2009; 18: 109–115.
- 27 Moorthy K, Munz Y, Adams S, Pandey V, Darzi A. A human factors analysis of technical and team skills among surgical trainees during procedural simulations in a simulated operating theatre. *Ann Surg* 2005; 242: 631–639.
- 28 Moorthy K, Munz Y, Forrest D, Pandey V, Undre S, Vincent C et al. Surgical crisis management skills training and assessment: a simulation[corrected]-based approach to enhancing operating room performance. Ann Surg 2006; 244: 139–147.
- 29 Powers KA, Rehrig ST, Irias N, Albano HA, Malinow A, Jones SB et al. Simulated laparoscopic operating room crisis: an approach to enhance the surgical team performance. Surg Endosc 2008; 22: 885–900.
- 30 Powers KA, Rehrig ST, Schwaitzberg SD, Callery MP, Jones DB. Seasoned surgeons assessed in a laparoscopic surgical crisis. J Gastrointest Surg 2009; 13: 994–1003.
- 31 Undre S, Koutantji M, Sevdalis N, Gautama S, Selvapatt N, Williams S et al. Multidisciplinary crisis simulations: the way forward for training surgical teams. World J Surg 2007; 31: 1843–1853.
- 32 Parush A, Kramer C, Foster-Hunt T, Momtahan K, Hunter A, Sohmer B. Communication and team situation awareness in the OR: implications for augmentative information display. *J Biomed Inform* 2011; 44: 477–485.
- 33 Zhang Y, Drews FA, Westenskow DR, Foresti S, Agutter J, Bermudez JC *et al.* Effects of integrated graphical displays on situation awareness in anaesthesiology. *Cogn Technol Work* 2002; 4: 82–90.
- 34 Regenbogen SE, Greenberg CC, Studdert DM, Lipsitz SR, Zinner MJ, Gawande AA. Patterns of technical error among surgical malpractice claims: an analysis of strategies to prevent injury to surgical patients. *Ann Surg* 2007; **246**: 705–711.
- 35 Zheng B, Rieder E, Cassera MA, Martinec DV, Lee G, Panton ON et al. Quantifying mental workloads of surgeons performing natural orifice transluminal endoscopic surgery (NOTES) procedures. Surg Endosc 2012; 26: 1352–1358.
- 36 Klein MI, Warm JS, Riley MA, Matthews G, Doarn C, Donovan JF et al. Mental workload and stress perceived by novice operators in the laparoscopic and robotic minimally invasive surgical interfaces. J Endourol 2012; 26: 1089–1094.
- 37 Peters JH, Fried GM, Swanstrom LL, Soper NJ, Sillin LF, Schirmer B et al.; SAGES FLS Committee. Development and validation of a comprehensive program of education and assessment of the basic fundamentals of laparoscopic surgery. Surgery 2004; 135: 21–27.
- 38 Pugh CM, DaRosa DA, Santacaterina S, Clark RE. Faculty evaluation of simulation-based modules for assessment of intraoperative decision making. *Surgery* 2011; 149: 534–542.
- 39 Dedy NJ, Bonrath EM, Zevin B, Grantcharov TP. Teaching nontechnical skills in surgical residency: a systematic review

- of current approaches and outcomes. *Surgery* 2013; **154**: 1000–1008.
- 40 Wright MC, Teakman JM, Endsley MR. Objective measures of situation awareness in a simulated medical environment. *Qual Saf Heal Care* 2004; **13**: i65–i71.
- 41 Endsley MR, Robertson MM. Training for situation awareness in individuals and teams. In *Situation Awareness Analysis and Measurement*, Endsley MR, Garland DJ (eds). Lawrence Erlbaum Associates: Mahwah, 2000; 1–13.
- 42 Schutte PC, Trujillo AC. Flight crew task management in non-normal situations. Proceedings of the Human Factors and Ergonomics Society 40th Annual Meeting, Philadelphia, 1996; 244–248.
- 43 Parker WH. Understanding errors during laparoscopic surgery. Obstet Gynecol Clin North Am 2010; 37: 437–449.
- 44 Yule S, Flin R, Paterson-Brown S, Maran N, Rowley D.

- Development of a rating system for surgeons' non-technical skills. *Med Educ* 2006; **40**: 1098–1104.
- 45 Catchpole K, Mishra A, Handa A, McCulloch P. Teamwork and error in the operating room: analysis of skills and roles. *Ann Surg* 2008; 247: 699–706.
- 46 Schega L, Hamacher D, Erfuth S, Behrens-Baumann W, Reupsch J, Hoffmann MB. Differential effects of head-mounted displays on visual performance. *Ergonomics* 2014; 57: 1–11.
- 47 Bolstad CA, Endsley MR. Shared mental models and shared displays: an empirical evaluation of team performance. Proceedings of the Human Factors and Ergonomics Society 43rd Annual Meeting, Houston, 1999; 213–217.
- 48 Dekker SWA. On the epistemology and ethics of communicating a Cartesian consciousness. *Saf Sci* 2013; **56**: 96–99.

Supporting information

Additional supporting information may be found in the online version of this article:

Table S1 Strength of included studies (Word document)